

SMD Inductors(Coils) For Power Line(Wound, Magnetic Shielded)

Conformity to RoHS Directive

VLF Series VLF3010S

FEATURES

· Miniature size

Mount area: 2.8×3.0mm Low profile: 1.0mm max. height

- Generic use for portable DC to DC converter line.
- · High magnetic shield construction should actualize high resolution for EMC protection.
- Available for automatic mounting in tape and real package.
- The products contain no lead and also support lead-free
- It is a product conforming to RoHS directive.

APPLICATIONS

Power souce inductor for mobile devices such as mobile phones, HDDs, and DSCs

SHAPES AND DIMENSIONS

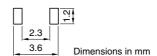






Dimensions in mm

RECOMMENDED PC BOARD PATTERN

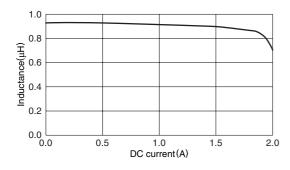


ELECTRICAL CHARACTERISTICS

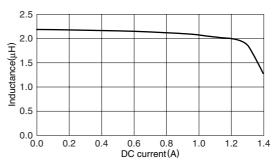
Part No.	Inductance (µH)	Inductance tolerance(%)	Test frequency (MHz)	DC resistance(Ω)		Rated current(A)*	
				max.	typ.	Based on inductance change max.	Based on temperature rise typ.
VLF3010ST-1R0N1R7	1	±30	1	0.049	0.041	1.7	2.3
VLF3010ST-2R2M1R1	2.2	±20	1	0.092	0.077	1.1	1.6
VLF3010ST-3R3MR88	3.3	±20	1	0.13	0.11	0.88	1.3
VLF3010ST-4R7MR75	4.7	±20	1	0.18	0.15	0.75	1.1
VLF3010ST-6R8MR65	6.8	±20	1	0.25	0.22	0.65	0.95
VLF3010ST-100MR53	10	±20	1	0.49	0.41	0.53	0.7
VLF3010ST-150MR38	15	±20	1	0.61	0.51	0.38	0.63
VLF3010ST-220MR34	22	±20	1	0.97	0.81	0.34	0.5

^{*} Rated current: Value obtained when current flows and the temperature has risen to 40°C or when DC current flows and the nominal value of inductance has fallen by 30%, whichever is smaller.

TYPICAL ELECTRICAL CHARACTERISTICS **INDUCTANCE vs. DC SUPERPOSITION CHARACTERISTICS** VLF3010ST-1R0N1R7



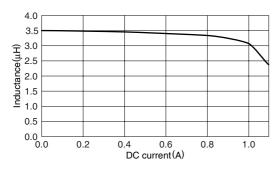
VLF3010ST-2R2M1R1



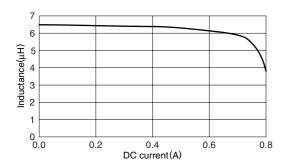
- Conformity to RoHS Directive: This means that, in conformity with EU Directive 2002/95/EC, lead, cadmium, mercury, hexavalent chromium, and specific bromine-based flame retardants, PBB and PBDE, have not been used, except for exempted applications.
- All specifications are subject to change without notice.

[•] Operating temperature range: -40 to +105°C (Including self-temperature rise)

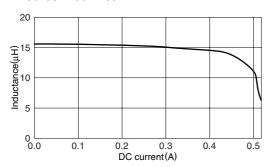
TYPICAL ELECTRICAL CHARACTERISTICS INDUCTANCE vs. DC SUPERPOSITION CHARACTERISTICS VLF3010ST-3R3MR88



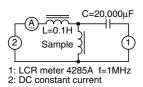
VLF3010ST-6R8MR65



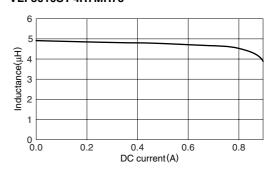
VLF3010ST-150MR38



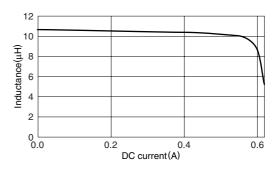
TEST CIRCUIT



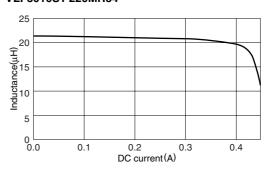
VLF3010ST-4R7MR75



VLF3010ST-100MR53



VLF3010ST-220MR34



[•] All specifications are subject to change without notice.